

Safe staffing report September 2022

Berkshire Healthcare NHS Foundation Trust is committed to reporting staffing data for nursing and healthcare staff across all our wards; this is underpinned by our commitment to both delivering high quality care for our patients and ensuring transparency. Reported figures here include registered nurses and unregistered healthcare assistants, Allied Health Professionals are not included in these figures but do support safer staffing on the inpatient wards.

The following report will aim to provide the board with assurance around the statutory reporting requirements, as outlined in the Developing Workforce Safeguards document which was published by NHS Improvement in October 2018. This document was developed to support organisations to utilise effective staff deployment by adopting a "triangulated approach" to manage common workforce problems and comply with the Care Quality Commission (CQC) well-led framework (2018).

Executive Summary

The East Community Health Wards patient numbers are similar to last month with an average of 83.4% occupancy. West Berkshire Community Health Wards patient numbers have increased compared to last month with an average of 89.24% (82.6% last month). Average occupancy on the acute wards at Prospect Park Hospital is identical to last month at 97.2%. The older adult wards at Prospect Park patient numbers have decreased to an average of 84.75% from 85.4% and Campion occupancy has increased to 86.30% from 77.80% last month.

There were 33 reported staffing issues from Datix, and all were of low impact, compared to 28 reported in August. There were no incidents reported of moderate and above harm during the month and no incidents of moderate and above harm from the triangulated data. The number of shifts reported with less than two registered nurses (RN) per shift decreased in September to 186 from 360 in August and July which was 272.

This continues to be driven by absence including sickness alongside vacancy and the challenges in filling vacant shifts with temporary staff.

| Green [G] | Amber [A] | Red [R] |
|---|---|--|
| No identified impact on quality and safety of care provided because of staffing issues. | temporary staff required throughout the month provides a challenge with | There appears to be a correlation between staffing and specific incidents, safety was compromised. |

| Budgeted Vacai Ward workforce | | Vacancy | | % DAY FILL RATE | | | % NIGHT FILL RATE | | | Bed Occupancy | CARE HOURS PER PATIENT DAY | | | | | No. of shifts with less than 2 RN | | No. of incidents reported | caused as a | DAG | | |
|----------------------------------|-------------|---------|--------|-----------------|-------|-----------|-------------------|--------|---------|------------------|----------------------------|--------------------------------|------|------|------|---|-------|---------------------------|-------------|-----------------------|----------------------------------|--------|
| 114.4 | (wte) (wte) | | RN | НСА | Q NA | UnQ NA | RN | НСА | Q NA | UnQ NA | % | Month cumulative patient count | RN | НСА | Q RA | UnQ RA | Total | Day | Night | linked to staffing | result of ratin reduced staffing | rating |
| Bluebell | 39.26 | 9.35 | 82.69 | 135.97 | 0.00 | 0.00 | 79.09 | 167.86 | 0.00 | 0.00 | 95.60 | 631 | 2.1 | 6.7 | 0.0 | 0.0 | 8.7 | 24 | 11 | 0 | 0 | [A] |
| Daisy | 39.95 | 9.95 | 89.17 | 118.00 | 0.00 | 0.00 | 98.33 | 125.00 | 0.00 | 0.00 | 99.20 | 595 | 2.4 | 7.2 | 0.0 | 0.0 | 9.6 | 13 | 1 | 12 | 0 | [A] |
| Rose | 44.15 | 18.15 | 81.67 | 134.64 | 0.00 | 0.00 | 91.67 | 147.50 | 0.00 | 0.00 | 96.70 | 638 | 2.1 | 7.4 | 0.0 | 0.0 | 9.5 | 25 | 5 | 0 | 0 | [A] |
| Snowdrop | 38.31 | 17.39 | 85.48 | 129.35 | 0.00 | 0.00 | 93.55 | 154.84 | 0.00 | 0.00 | 97.30 | 642 | 2.2 | 7.9 | 0.0 | 0.0 | 10.1 | 18 | 2 | 0 | 0 | [A] |
| Orchid | 41.80 | 19.8 | 86.29 | 177.42 | 0.00 | 0.00 | 85.48 | 219.15 | 0.00 | 0.00 | 85.20 | 511 | 2.7 | 13.8 | 0.0 | 0.0 | 16.5 | 14 | 9 | 0 | 0 | [A] |
| Rowan | 42.60 | 17.53 | 108.07 | 225.00 | 54.67 | 0.00 | 88.33 | 246.69 | 0.00 | 0.00 | 84.30 | 506 | 2.7 | 16.3 | 0.2 | 0.0 | 19.2 | 1 | 7 | 5 | 0 | [A] |
| Sorrel | 37.00 | 10 | 103.33 | 132.67 | 0.00 | 0.00 | 98.33 | 149.17 | 0.00 | 0.00 | 99.40 | 328 | 4.8 | 15.0 | 0.0 | 0.0 | 19.7 | 0 | 1 | 0 | 0 | [A] |
| Campion | 37.11 | 4 | 425.00 | 229.44 | 0.00 | 0.00 | 209.20 | 170.16 | 100.00 | 0.00 | 86.30 | 233 | 16.4 | 28.1 | 0.4 | 0.0 | 44.8 | 0 | 0 | 0 | 0 | [G] |
| Donnington | 63.46 | 3.27 | 94.90 | 102.96 | 82.83 | 0.00 | 98.31 | 99.17 | 100.00 | 0.00 | 83.80 | 754 | 2.1 | 4.3 | 0.3 | 0.0 | 6.8 | 0 | 1 | 2 | 0 | [A] |
| Highclere | 03.40 | 5.27 | 88.33 | 89.52 | 88.33 | 0.00 | 81.67 | 88.33 | 0.00 | 0.00 | 88.70 | 399 | 2.9 | 4.9 | 0.3 | 0.0 | 8.1 | 14 | 12 | 11 | 0 | [A] |
| Oakwood | 46.67 | 5.52 | 86.02 | 95.20 | 0.00 | 0.00 | 93.55 | 108.06 | 0.00 | 0.00 | 90.90 | 682 | 2.6 | 4.2 | 0.0 | 0.0 | 6.8 | 0 | 2 | 2 | 0 | [A] |
| Ascot | 61.31 | 0 | 84.68 | 95.20 | 0.00 | 0.00 | 80.65 | 116.13 | 0.00 | 0.00 | 89.00 | 455 | 2.9 | 3.6 | 0.0 | 0.0 | 6.5 | 15 | 10 | 1 | 0 | [A] |
| Windsor | 01.31 | U | 118.55 | 136.20 | 0.00 | 0.00 | 95.16 | 206.45 | 0.00 | 0.00 | 93.80 | 738 | 2.4 | 3.5 | 0.0 | 0.0 | 5.9 | 0 | 1 | 0 | 0 | [A] |
| Henry Tudor | 32.80 | 8.6 | 104.67 | 90.92 | 0.00 | 0.00 | 160.47 | 144.42 | 0.00 | 0.00 | 82.20 | 592 | 3.3 | 4.3 | 0.0 | 0.0 | 7.7 | 0 | 0 | 0 | 0 | [G] |
| Jubilee | 30.23 | 4 | 78.33 | 91.81 | 0.00 | 0.00 | 100.00 | 101.67 | 0.00 | 0.00 | 84.60 | 532 | 2.6 | 4.4 | 0.0 | 0.0 | 7.0 | 0 | 0 | 0 | 0 | [G] |

The table above displays the total budgeted workforce and vacancy data. The total monthly planned staff hours versus actual staff hours (percentage fill) along with the care hours per patient day (CHPPD) are also reported. This information is split by day shift/night shift and by registered nurses/unregistered care staff. Sickness absence is reported a month in arrears overall for the trust but has been taken from Health Roster for this report as data is available.

Current nursing workforce and vacancies:

| | Registered nurses (wte) | Vacancy (wte) | Total available registered nurses (wte) | Unregistered nurses (wte) | Vacancy (wte) | Total available unregistered nurses (wte) |
|-----------------------|-------------------------------|-------------------|--|------------------------------|-------------------|---|
| РРН | 110.52 | 44.92 (40.64%) | 63.88 (57.80%) [G] | 191.24 | 66.25 (34.64%) | 136.68 (71.47%) [R] |
| Campion | 10 | 2 (20%) | 8 (80%) [A] | 24 | 2 (8.34%) | 22 (91.66%) [A] |
| West CHS wards | 62.85 | 2.52 (4%) | 59.08 (94.01%) [G] | 78.88 | 6.27 (7.94%) | 68.76 (87.17%) [G] |
| East CHS wards | 21.29 | 4.8 (22.54%) | 17.09 (80.28%) [R] | 33.01 | 8.6 (26.05%) | 27.21 (82.43%) [R] |
| Total CHS wards | 84.14 | 7.32 (8.69%) | 76.82 (91.31%) | 111.89 | 14.87 (13.28%) | 97.02 (86.72%) |
| Total all wards | 204.66 | 54.24 (26.50%) | 150.42 (73.5%) | 327.13 | 83.12 (25.40%) | 244.01 (74.6%) |

| [G] | Improved position from last month |
|-----|-----------------------------------|
| [A] | No change from last month |
| [R] | Worse than last month |

Prospect Park Hospital

Average bed occupancy in the acute adults' wards was the same as the previous month at 97.22% (Bluebell ward 95.6%; Rose ward 96.7%; Snowdrop ward 97.3%; Daisy ward 99.2%). All beds are open and available. Sorrel ward's bed occupancy increased to 99.4% from 96.2% in August. Rowan ward's bed occupancy is similar to the previous month at 84.3% (83.2% in August); Orchid ward bed occupancy decreased to 85.2% from 87.6% August (average occupancy 84.75%).

The number of temporary staffing shifts requested for the wards at Prospect Park Hospital for September was 3507 (2570 in August); 566 of these were for registered nurse shifts (16.14%); 592 in August. A total of 314 (8.95%) of all temporary staff requests were unfilled for Prospect Park Hospital; 250 in August, of these 144 unfilled requests were for registered nurses (45.86%); there were 184 in August.

There were 131 shifts with less than two registered nurses on a shift which is 20.79% of all shifts (274 in August; 42.08% shifts). The two highest figures with less than two registered nurses were from Bluebell ward with 35 shifts and Rose ward with 30 shifts. On shifts with less than two registered nursing staff there were senior clinical staff on the wards (Matron and Clinical Development Lead) and therapy staff based on the wards 9-5pm during the week that provided support. Staff were moved across the hospital (including APOS staff) to assist wards in meeting their minimal staffing requirements when required, support was also provided by the Designated Senior Nurse on duty. In addition, a number of AHPs worked on the wards to support existing nursing staff and Nurse Associates were utilised when available.

Campion Unit.

Campion unit bed occupancy increased to 86.3% from 77.8% in August. There were 0 shifts with less than two registered nurses. The number of temporary staffing shifts requested for Campion unit was 495; 168 of these were for registered nurses (33.94%). A total of 53 (10.71%) of all temporary staff requests were unfilled. There were 10 unfilled requests for a registered nurse (18.87%).

West Community Health Service Wards.

The average bed occupancy for the West CHS wards this month has increased to 89.24% compared to 82.66% in August; (Oakwood Unit 90.9%, Donnington ward 83.8%, Highclere ward 88.7%, Ascot ward 89%, Windsor ward 93.8%).

West CHS wards requested 890 temporary shifts (577 in August) 344 were for registered nurses (38.65%). A total of 220 (24.72%) shifts were unfilled (122 in August); 89 were for registered nurses (40.45%); 56 in August.

Highclere ward had 26 shifts and Donnington ward 1 shift with less than two registered nurses (August: Highclere ward; 35 shifts and Donnington ward; 2 shifts); they supported each other to ensure both the wards were covered and patient safety maintained. In addition, Nurse Associates were utilised. Ascot ward had 25 shifts, Windsor ward had 1 shift and Oakwood unit had 2 shifts with less than two registered nurses (August: Ascot ward; 49 shifts, Windsor ward and Oakwood ward 0 shifts).

East Community Health Service Wards.

East CHS ward occupancy is similar to last month at 83.4% (from 83.7% in August); Jubilee ward 84.6%, Henry Tudor ward 82.2%. Jubilee ward had 21 beds and Henry Tudor ward had 24 beds available. East CHS wards requested 217 temporary shifts (238 in August); 64 (29.49%) were for registered nurses (65 in August). A total of 20 shifts (9.22%) were unfilled (38 in August); 4 were for registered nurses (20%); 17 shifts in August.

There were 0 shifts with less than two registered nurses on either Jubilee ward or Henry Tudor ward (August: 0 shifts with less than two RNs on both Henry Tudor ward and Jubilee ward).

Care Hours per Patient Day (CHPPD)

To provide a consistent way of recording and reporting deployment of staff providing care on inpatient wards, the Care Hours per Patient Day (CHPPD) metric was developed and while it is recognised that the needs of patients using services are often quite different, the CHPPD measure provides a representation of the number of care hours available to patients. This information is fed in nationally although limited benchmarking data is available. CHPPD for all the inpatient areas within Berkshire Healthcare is captured within Table 1 above alongside the fill rate and bed occupancy. In addition, the SafeCare tool enables wards to capture CHPPD data to illustrate staffing levels and acuity of patients.

SafeCare Data

The SafeCare model is a tool which is aligned to the E Roster system. It assists in accurately matching patient acuity and staffing levels whilst facilitating patient safety and efficiency. Therefore, it can inform decision making both clinically and managerially. The model has been successfully rolled out to both the West and East CHS wards. Roll out has commenced at PPH but insufficient data is available at present due to the need to continue to facilitate the embedding of the tool.

Data is being utilised monthly to establish themes and evidence staffing on the Community in patient wards. It is envisaged that it will provide useful data for PPH wards alongside the deep dive work which commenced in June 2022 and is ongoing. Current data entry has much improved especially on the Acute Mental Health wards, but work is still ongoing to improve consistency as this affects the robustness of the data and the reporting. Figures are provided weekly to Senior Managers. This data only factors in nursing staffing for actual available staffing and not therapists who are also working on the wards and contribute significantly to care provision and overall available staffing.

Prospect Park have started to complete the Safe Care Module data and we aim to report on input from next month.

West CHS Wards

West CHS ward data demonstrates that although there were no incidents reported of moderate or above staffing, levels appear sub-optimal on every shift. However, a total of 220 (24.72%) shifts were unfilled by bank or agency. If these shifts had been filled staffing levels would be improved for the patient acuity reported. In addition, all the wards have dedicated therapy resources which provide care to patients and therefore this needs to be factored in to assessing the provision of safe and appropriate care. The dates chosen below, illustrate the average figures for each ward. There were no incidents attributed to staffing levels.

A percentage of shifts are covered by bank/agency staff to assist with improving and maintaining staffing levels. On Oakwood Unit 7.6% of RN staff on shift were bank staff (8.66% in August) and 16.03% of non-qualified staff (18.34% in August) were bank staff. There were no shifts filled by agency. On 18th September, the CHPPD data demonstrates that the required level was 8.92 CHPPD with the actual nursing contribution to this being 6.22 CHPPD, the additional input that the 7 wte therapists are able to provide meant that the wards were assessed to be safe although if all shifts had been filled the nursing staffing would have been more optimal.

Sickness data taken from Health Roster for September on Oakwood ward showed that RN sickness was 8.80% and non-qualified sickness 12.95% (average 9.11 % for sickness across all staff on Oakwood ward). The trust benchmark is 3.5%. There were no complaints related to safe staffing for Oakwood Unit.

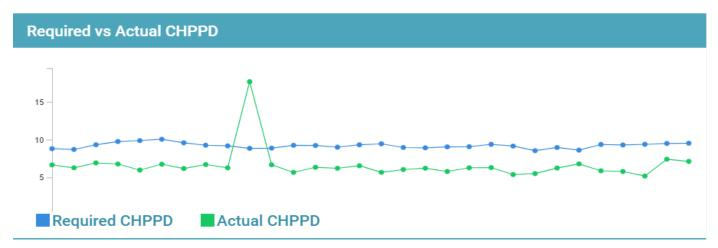
On the West Berkshire Community Hospital wards 13.45% of rostered RN staff were bank staff (11.77% in August) and 12.99% of non-qualified shifts (14.63 in August) were covered by bank staff. 0 RN shifts were covered by agency staff but 2.65% were covered by non-qualified agency staff. As an illustration of actual versus required CHPPD, on 15th September, the graph demonstrates the CHPPD required was 9.30 but the actual was 6.89, however, the therapy staff who work across the wards contribute up to a further 2 CHPPD and therefore the wards were assessed to be safe, although had all shifts been able to be filled the staffing would have been more optimal.

Sickness data for September from Health Roster demonstrated that RN sickness was 11.21% and non-qualified sickness was 6.64% (average sickness for WBCH was 8.95% across all staff groups). There were no incidents or complaints received for September.

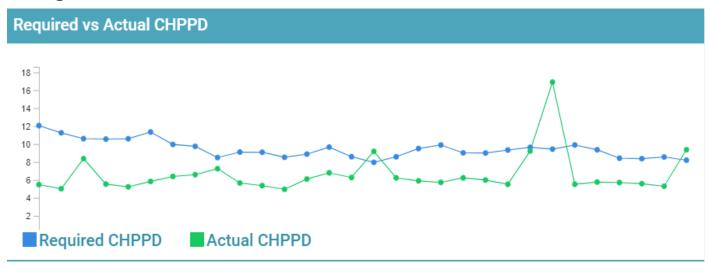
On Wokingham ward 9.14% of qualified nursing shifts (11.77% in August) and 16.12% of unqualified shifts (15.60% in August) were filled by bank staff. In addition, no shifts were covered by RN agency staff but 1.13% of non-qualified shifts were covered by agency. As an illustration, on 8th September the CHPPD data shows that the required was 9.75 but the actual was 6.59, however, like the other community wards therapists were available and able to contribute up to 2 CHPPD resulting in the ward being assessed as safe.

Staffing would have been optimal for patient need had there been no unfilled shifts. Data taken from Health Roster for September showed that RN sickness was 10.22% and non-qualified sickness was 14.93% (average sickness across all staff groups on Wokingham wards was 10.39%).

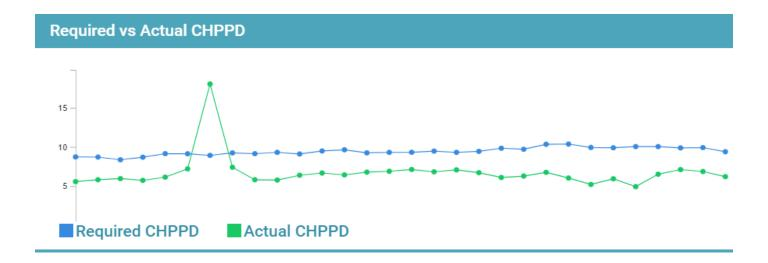
Oakwood Unit:



Wokingham Wards:



West Berkshire Community Hospital:



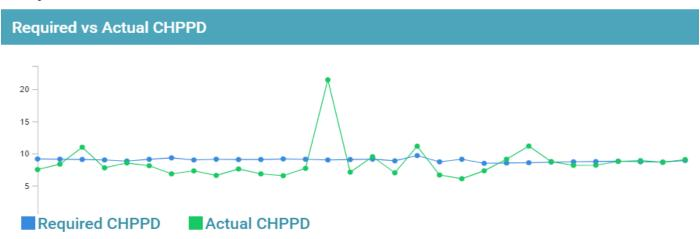
East CHS Wards:

The East wards staffing to patient ratios appear to be sufficient for the acuity of patients on the ward. In addition, like the west community wards, there are therapists and therapy assistants working on the wards who support the nursing staff but are not captured in the Safecare figures. There were 20 unfilled bank/agency shifts which would have assisted in improving the staffing levels.

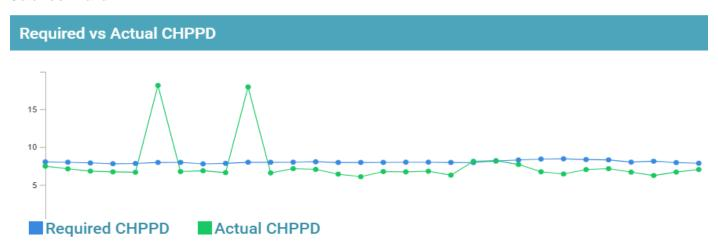
Henry Tudor had 8.42% of RN shifts (11.03% in August) and 23.45% of non-qualified shifts (26.98% in August) covered by bank staff. There were 0 shifts covered by agency. As an illustration, on 6th September the CHPPD data shows that the required was 9.09 but the actual was 8.09, available therapy would have contributed addition CHPPD meaning that the ward was considered safe. Sickness in August for RNs was 3.04% and non-qualified staff 3.40% (average for all staff groups on Henry Tudor ward in September was 2.8%).

Jubilee ward had 6.26% of RN shifts (9.01% in August) and 5.55% of non-qualified shifts (17.17% in August) covered by bank staff. No agency was used. As an illustration, on 8th September the CHPPD data shows that the required was 7.78 but the actual was 6.86. Managers continue to be notified where there is lack of data. As with Henry Tudor ward therapy staff not included in CHPPD would have contributed to the CHPPD for each patient meaning that the ward was safe. Sickness in September for RNs was 20.77% and for non-qualified nurses 3.45% (average for all staff groups on Jubilee ward in September was 10.04%).

Henry Tudor Ward:



Jubilee Ward:



Incidents

Guidance published in November 2014 by the Department of Health based on NICE guidelines for safe staffing (in acute hospitals) identified 'red flags' where safety has the potential to be compromised. One of these red flags was monitoring when wards had less than two registered nurses present on the ward during a shift. All our Mental Health and Community Wards are staffed to provide two registered staff on every shift and the shifts with less than two registered staff on duty are detailed in table 1. For Campion Unit (Learning Disability unit) the agreed staffing levels are two registered nurses during the day and one registered nurse at night, therefore it is breaches in these levels that are captured in the Table above for Inpatient wards.

Triangulation of complaints and the patient safety incident data sets involves medication, patients found on the floor, pressure ulcers, absent and missing, seclusions, prone restraints, self–harm and assaults with staffing level. No incidents were reported as moderate or above during the month as a result of safe staffing.

Risks identified

- Number of current registered nurse vacancies across wards
- Number of bank and agency staff used to ensure safe staffing levels
- Sickness and absence levels

Recruitment and retention

Post recruitment the current overall vacancy rate at PPH is currently 22.02%; the previous month was 19.70%. This figure accounts for those staff who have been recruited but are still undergoing employment checks to enable them to commence, therefore, this is not reflected in the figures for September. Current workforce data demonstrates that the RN WTE has increased to 59.36% (August 57.80%). Turnover has increased to 18.97% from the six-month plateau previously of around 16.69%. Reasons for leaving were work life balance, relocation and promotion. The number of international nurse recruits remains at 8. The NHSP temporary to permanent Healthcare Support Worker initiative is ongoing with 12 people recruited to by NHSP. Retention of Healthcare Assistants recruited via the open days is 100%.

For qualified staff, the developmental rotational posts were readvertised with four individuals appointed. The preceptees who commenced in September with have their induction week in October and benefit from monthly space groups and bespoke training. A Recruitment Business Partner is now in post. Recruitment continues to be a challenge across all staff groups as is the national picture.

As part of the international nursing recruitment pilot the East and West CHS wards are to employ most of our recruits. The aim is to recruit 15 general nurses and 5 mental health nurses in 2022. As of September 2022, there have been 7 nurses recruited to the community wards. There is a cohort of 8-10 nurses planned to spend the outcome of recent interviews. There are 3 mental health nurses still required. A pastoral care officer post is currently under offer which will help with integrating the international nursing recruits.

Community nursing

A National tool devised by Keith Hurst has just been launched by NHSE to examine caseload dependency scores. Workshops will be available between October and November to representatives from community nursing teams to assist with the local roll out. It is envisaged that this will enable greater understanding of the staffing requirements needed to meet demand and patient acuity. Community nursing is currently working on aligning heat maps across the trust in order that reporting can be compared across each locality.

The community data will not be reported until there is sufficient and accurate data available.

Main themes from this month's report:

- Recruitment of both Registered Nurses and HCAs remains challenging in line with the national picture, though 'Deep Dives' into staffing are underway and continue
- There continues to be a high level of temporary staff usage to cover vacancies, absences and high levels of observations and filling of all rota gaps with temporary staff continues not to be achieved
- COVID continues to have some impact on staffing absence across all wards and numbers are starting to increase as is the national picture

Safe Staffing Declaration

All the wards have some vacancies, with Prospect Park Hospital experiencing the most significant vacancy. As result there is continued high use of temporary staff to achieve the position of safe staffing numbers. This month there has been less impact on staffing across the Trust due to COVID. The continual high use of temporary staffing reduced registered nursing staff on some shifts and inability to fill all temporary staffing requests means that staffing was not always optimal and patient experience may have been compromised.

Additional staff including senior registered practitioners not counted in staffing numbers and therapy staff not included in the safer staffing tool work on the wards providing direct patient care which means that the wards have been assessed as safe. There have been no incidents reported as a direct result of staffing.

Debbie Fulton

Director of Nursing

06/10/2022